EUCI BASIC Series



Safety Standards



(SELV for 40W)

EUCI BASIC

Highlights & Features

- Wireless configuration interface via NFC
- Constant power mode design and wide range of output current adjustable: 200mA - 1050mA
- Programmable function with AOC/CLO/EOL
- Autonomous dimming includes three "Smart Timer Dim" operation with Fixed Timer, Midnight Centric Timer, and Ratio Rescale Timer
- Robustness protection against vibration, harsh operating temperature and moisture with potting
- High efficiency design up to 94%
- High surge immunity protection (10K V /6K V)
- Meet Zhaga dimension criteria

Dimensions (L x W x H):

| EUCI-040105GBA | 133.0 x 77.0 x 40.0 mm (5.24 x 3.03 x 1.57 inch) |
|----------------|--|
| EUCI-075105GBA | 133.0 x 77.0 x 40.0 mm (5.24 x 3.03 x 1.57 inch) |
| EUCI-130105GBA | 150.0 x 90.0 x 40.0 mm (5.91 x 3.54 x 1.57 inch) |
| EUCI-170105GBA | 170.0 x 100.0 x 40.0 mm (6.6 x 3.94 x 1.57 inch) |

General Description

Delta LED drivers come in different series to suit different application needs. The EUCI BASIC series features programmable output current levels. The EUCI BASIC series offers the capability to achieve different level of LED brightness via built-in smart timer time function to meet various application and energy optimization needs. These products are designed and rigorously tested to work with various outdoor LED lighting conditions. Featuring high surge immunity (CM: 10kV, DM: 6kV), which makes Delta EUCI BASIC series an essential part of an energy efficient LED lighting power solution for both industrial and outdoor applications.

Model Information

EUCI BASIC LED Driver

| Model Number | Input Voltage Range | Rated Output Voltage | Program Output Current Range | Constant Power Current Range |
|----------------|---------------------|----------------------|------------------------------|------------------------------|
| EUCI-040105GBA | | 20-77Vdc | 200-1050mA | 520-1050mA |
| EUCI-075105GBA | 220-240Vac Typical | 35-150Vdc | 200-1050mA | 500-1050mA |
| EUCI-130105GBA | 198-264Vac Range | 60-200Vdc | 200-1050mA | 650-1050mA |
| EUCI-170105GBA | | 80-310Vdc | 200-1050mA | 550-1050mA |

Model Numbering

| EU | С | 1 | _ | | | G | В | A |
|--------------------------------|---------------------|----------|---|--|------------------------------|--------------------------------------|-----------------------------|---------------|
| Safety Approval CE, ENEC | Constant current | Built-In | | Output Power 040 - 40W 075 - 75W 130 - 130W 170 - 170W | Output Current 200-1050mA | Programmable output current (by NFC) | Control type Non-Dimming | A Standard |



EUCI BASIC Series

Specifications

| Model Number | EUCI-040105GBA | EUCI-075105GBA | EUCI-130105GBA | EUCI-170105GBA |
|--------------|----------------|----------------|----------------|----------------|
|--------------|----------------|----------------|----------------|----------------|

Input Ratings / Characteristics

| Normal Input Voltage | | 220-240Vac | | | | | |
|--|-----------|----------------------------|----------------------------|-------------------|-------------|--|--|
| Input Voltage Range | | 198-264Vac | | | | | |
| Normal Input Frequency | | 50-60Hz | | | | | |
| Input Frequency Range | | 47-63Hz | | | | | |
| Max. Input Current | 230Vac | 0.23A | 0.43A | 0.68A | 0.87A | | |
| F. (1) 1) | 230Vac | 90% @ 0.52A | 92% @ 0.5A | 93% @ 0.65A | 94% @ 0.55A | | |
| Efficiency(typ) 1) 23 | 230Vac | 88% @ 1.05A | 91% @ 1.05A | 92% @ 1.05A | 93% @ 1.05A | | |
| Inrush Current (Apk / 50%-us) (Cold Start) | 230Vac | 20A/250uS | 20A/250uS | | 60A/250uS | | |
| | B10 | 28pcs | 16pcs | 10pcs | 8pcs | | |
| Max. No. of LED Drivers | B16 | 46pcs | 26pcs | 16pcs | 12pcs | | |
| circuit breaker @ 230Vac | C10 | 28pcs | 16pcs | 10pcs | 8pcs | | |
| | C16 | 46pcs | 26pcs | 16pcs | 12pcs | | |
| Power Factor | | > 0.95 @ 230Vac, 100% load | | | | | |
| Total Harmonic Distortion | (Typical) | < 8% @ 230Vac, 1 | 00% load | | | | |
| Leakage Current | | < 0.7mA peak @ 230Vac | | | | | |
| Input Over-Voltage | | Can survive input of | over-voltage stress of 320 | 0VAC for 48 hours | | | |

Output Ratings / Characteristics

| Output Voltage Range | 20-77Vdc | 35-150Vdc | 60-200Vdc | 80-310Vdc | | |
|---------------------------------|--|-----------------------------|--------------------|--------------------|--|--|
| Max. No Load Output Voltage | 120V | 210V | 350V | 430V | | |
| Output Power Range | 40W | 75W | 130W | 170W | | |
| A II | 200-1050mA | | | | | |
| Adjustable Output Current (AOC) | With steps of 1mA, configurable via software | | | | | |
| Minimum Output Current (Dim) | 55mA (Min dim level) | 55mA (Min dim level) | | | | |
| Current Accuracy | ± 5% @ 0.52A~1.05A | ± 5% @ 0.5A~1.05A | ± 5% @ 0.65A~1.05A | ± 5% @ 0.55A~1.05A | | |
| Output Current LF Ripple | 4% at full load (<100Hz | 4% at full load (<100Hz) | | | | |
| Start-up Time | <1000ms max. (@ 220- | <1000ms max. (@ 220-240Vac) | | | | |



EUCI BASIC Series

| Model Number | EUCI-040105GBA | EUCI-075105GBA | EUCI-130105GBA | EUCI-170105GBA |
|--------------|----------------|----------------|----------------|----------------|
| | | | | |

Mechanical

| Casing | | Plastic, Color : Black | | | | |
|------------------------|--------|--|----------------------------|----------------------|--|--|
| Dimensions (L x W x H) | [mm] | 133.0 x 77.0 x 40.0 | 150.0 x 90.0 x 40.0 | 170.0 x 100.0 x 40.0 | | |
| | [inch] | 5.24 x 3.03 x 1.57 | 5.91 x 3.54 x 1.57 | 6.69 x 3.94 x 1.57 | | |
| Unit Weight | [kg] | 0.57 | 0.72 | 0.99 | | |
| | [lb] | 1.26 | 1.59 | 2.18 | | |
| Weight/carton | [kg] | 12 | 9.14 | 10.4 | | |
| Pieces per carton box | | 20 pcs | 12 pcs | 10 pcs | | |
| Cooling System | | Convection | | | | |
| | | Terminal, 2-pole, Conductor 0.5~1.5 r | nm², Strip length 8.59.5mm | | | |
| Input connector | | Line : Gray, Neutral : Gray, | | | | |
| | | Space*1 : Gray, EUQI : Gray, | | | | |
| | | For 40/75/130W, | | | | |
| | | Terminal, 4-pole, Conductor 0.5~1.5 r | mm², Strip length 8.59.5mm | | | |
| Output connector | | LED+*2 : Gray, LED- *2 : Gray | | | | |
| Output connector | | For 170W, | | | | |
| | | Terminal, 2-pole, Conductor 0.5~1.5 mm², Strip length 8.59.5mm | | | | |
| | | LED+ : Gray, LED- : Gray | LED+ : Gray, LED- : Gray | | | |
| Noise (30cm distance) | | Sound Pressure Level (SPL) < 24dBA | . | | | |

Environment

| Ambient | Operating | -40°C to +55°C | -40°C to +55°C | | | | |
|---------------------|----------------|-----------------|-------------------------------|------|------|--|--|
| Temperature Storage | -40°C to +85°C | | | | | | |
| Maximum Case Te | emperature | 85°C 90°C 90°C | | 90°C | 90°C | | |
| Lifetime @ tc | | 75°C | 80°C | 80°C | 80°C | | |
| D-1-4: 11:-iii. | Operating | 10 to 90% RH (N | 10 to 90% RH (Non-Condensing) | | | | |
| Relative Humidity | Storage | 5 to 95% RH (No | n-Condensing) | | | | |

Protections

| Open Load Voltage | 120Vrms | 210Vrms | 350Vrms | 430Vrms | |
|-----------------------------------|----------------------------|--|------------------|---------|--|
| Overload | Reduce output current. | Reduce output current. Auto-Recovery when the fault is removed | | | |
| Short Circuit | Auto-Recovery when th | e fault is removed | | | |
| Over Temperature | Reduce output current. | Auto-Recovery when the | fault is removed | | |
| Ingress Protection Classification | IP20 | | | | |
| Suitable for Luminaires Class | Class I/Class II. Insulati | on Class according to IE0 | C 60598 | | |

Reliability Data

| Lifetime | 50,000 hours @ Maximum Case Temperature (Please refer to lifetime VS case temperature) 100,000 hours @ Maximum Case Temperature -10deg |
|----------|--|
| MTTF | 475,000 hours @ lifetime case temperature (as per Telcordia SR-332, total failure rate less than10%) |



EUCI BASIC Series

| Model Number EUCI-040105GBA | EUCI-075105GBA | EUCI-130105GBA | EUCI-170105GBA | |
|-----------------------------|----------------|----------------|----------------|--|
|-----------------------------|----------------|----------------|----------------|--|

Safety Standards / Directives

| Electrical Safety | IEC 61347-1, IEC 61347-2-13 (Built in) |
|--------------------|---|
| | EN 61347-1, EN 61347-2-13, |
| | EN IEC 62384 |
| | SELV (for 40W) |
| CE | In conformance with EMC Directive and Low Voltage Directive |
| Material and Parts | RoHS Directive 2011/65/EU Compliant |

| Galvanic Isolation (40W) | Mains | EQUI | LED+/LED- |
|--------------------------|--------|---------------|---------------|
| Mains | N/A | Double | SELV |
| EQUI | Double | N/A | Supplementary |
| LED+/LED- | SELV | Supplementary | N/A |

| Galvanic Isolation (75/130/170W) | Mains | EQUI | LED+/LED- |
|----------------------------------|--------|--------|-----------|
| Mains | N/A | Double | Double |
| EQUI | Double | N/A | Basic |
| LED+/LED- | Double | Basic | N/A |

EMC

| Emissions (CE & RE) | Compliance to EN 55015 Class B; | | | |
|-----------------------------------|---------------------------------|---|--|--|
| Immunity | Compliance to EN 61547 | | | |
| Electrostatic Discharge | IEC 61000-4-2 | Air Discharge: 8kV Contact Discharge: 4kV Criteria A ¹⁾ or Criteria B ²⁾ | | |
| Radiated Disturbances | IEC 61000-4-3 | 80MHz-1GHz, 3V/m with 1kHz Sine Wave / 80% Modulation Criteria A ¹⁾ | | |
| Electrical Fast Transient / Burst | IEC 61000-4-4 | 1KV, Criteria A ¹⁾ or Criteria B ²⁾ | | |
| Surge | IEC 61000-4-5 | Common Mode ³⁾ : 10kV; Differential Mode ⁴⁾ : 6kV, Criteria A ¹⁾ or Criteria B ²⁾ | | |
| Conducted Disturbances | IEC 61000-4-6 | 150kHz-80MHz, 3Vrms ,Criteria A ¹⁾ | | |
| Power Frequency Magnetic Fields | IEC 61000-4-8 | 3A/Meter, Criteria A ¹⁾ | | |
| Voltage Dips | IEC 61000-4-11 | 100% dip; 0.5 cycle, Criteria A ¹⁾ or Criteria B ²⁾ 30% dip; 10 cycle, Criteria A ¹⁾ or Criteria B ²⁾ | | |
| Harmonic Current Emission | IEC 61000-3-2 | Class C (230Vac @ ≥ 50% load) | | |
| Voltage Fluctuation & Flicker | IEC 61000-3-3 | Pst <1, Plt <0.65 | | |

¹⁾ Criteria A: Normal performance within the specification limits

Default Settings of the Driver (can be changed with NFC programming tools)

| Adjustable Output Current (AOC) | 520mA | 500mA | 650mA | 550mA |
|---------------------------------|--|-------|-------|-------|
| Smart Timer DIM | Disabled. Settable though programming tools | | | |
| Constant Lumen Output (CLO) | Disabled. Settable though programming tools. | | | |
| End of Life indication (EOL) | Disabled. Settable though programming tools | | | |



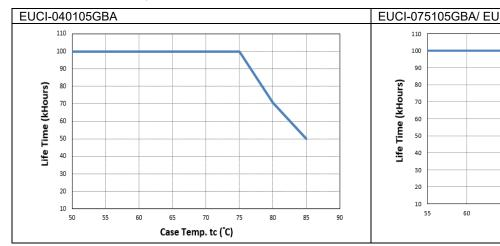
²⁾ Criteria B: Temporary degradation or loss of function, which is self-recoverable

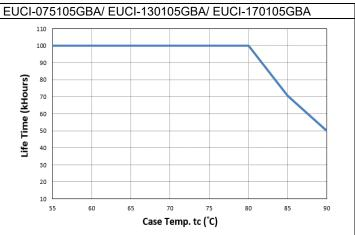
³⁾ Asymmetrical: Common mode (Line to earth)

⁴⁾ Symmetrical: Differential mode (Line to line)

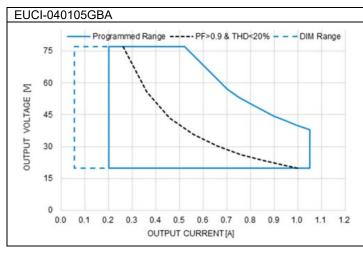
EUCI BASIC Series

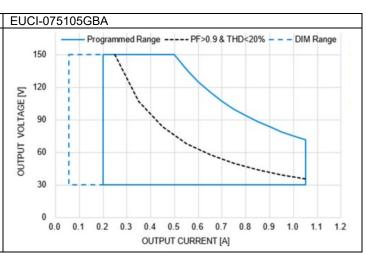
Lifetime VS Case Temperature

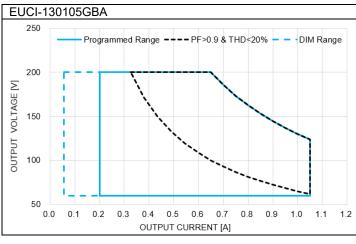


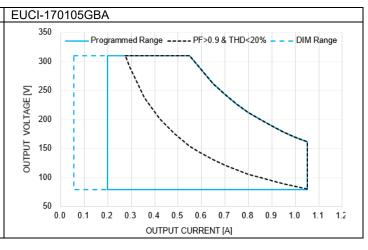


Output and Dimming Characteristic Curve





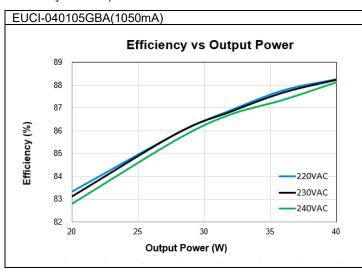


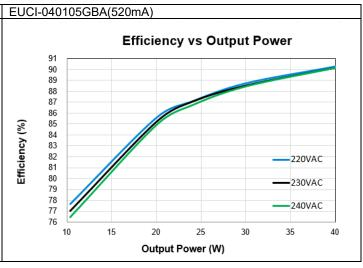


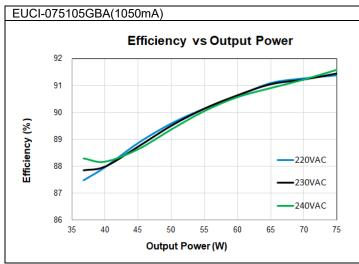


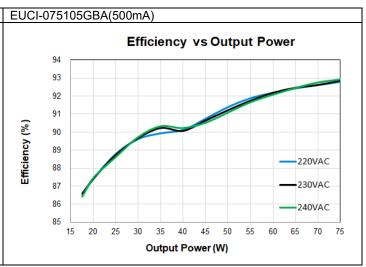
EUCI BASIC Series

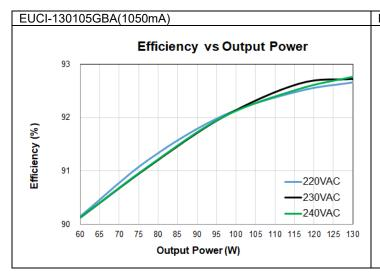
Efficiency VS Output Power

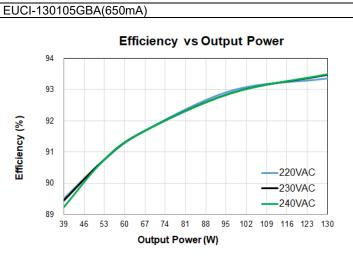






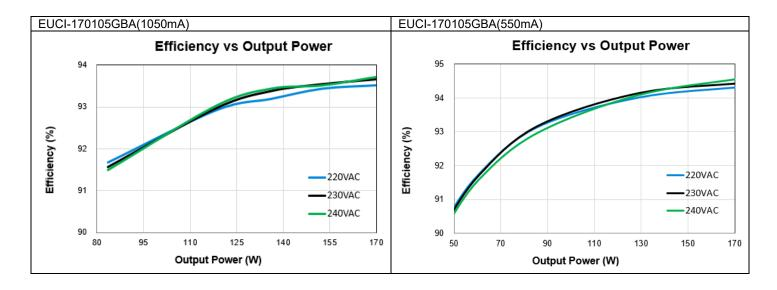




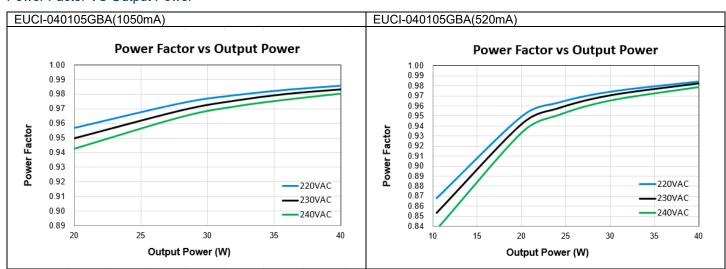


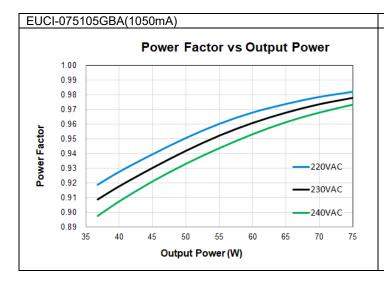


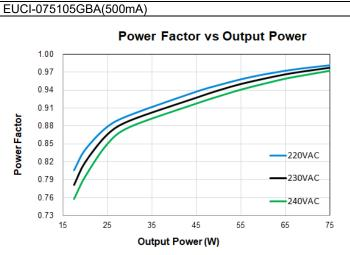
EUCI BASIC Series



Power Factor VS Output Power

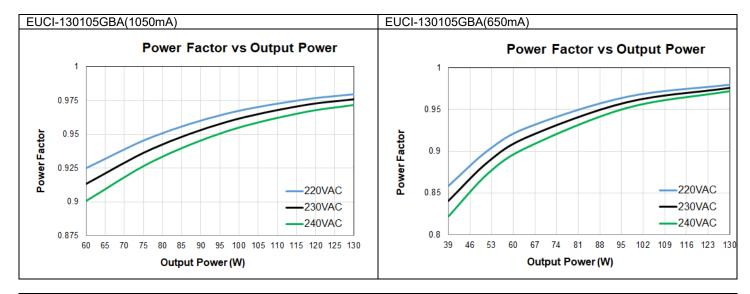


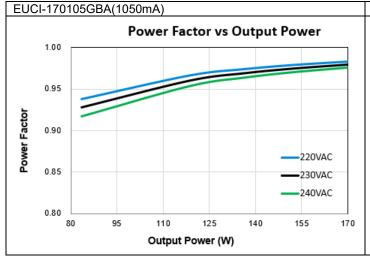


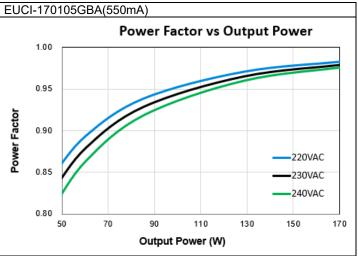




EUCI BASIC Series



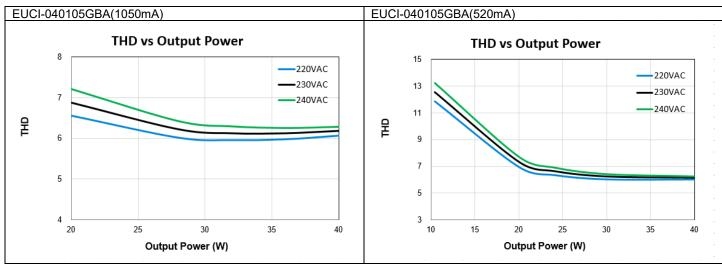


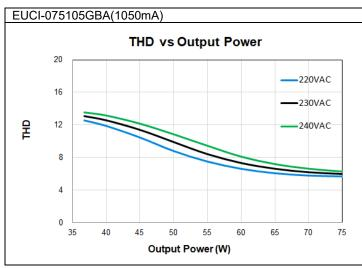


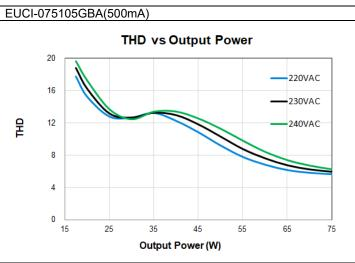


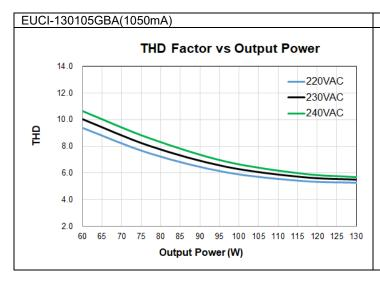
EUCI BASIC Series

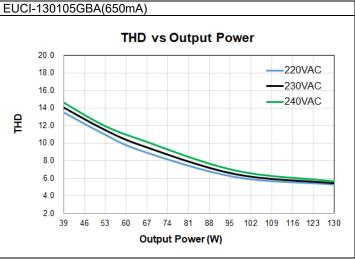
Total Harmonic Distortion VS Output Power





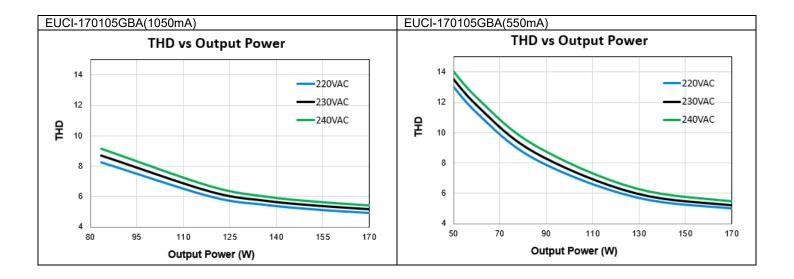








EUCI BASIC Series

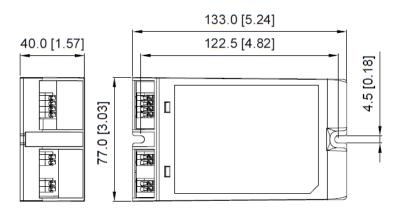




EUCI BASIC Series

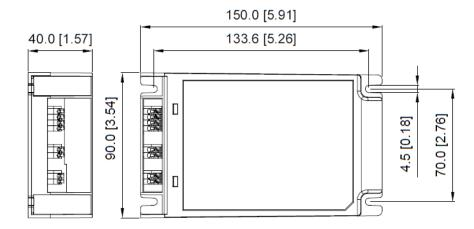
Dimensions

EUCI-040105GBA & EUCI-075105GBA



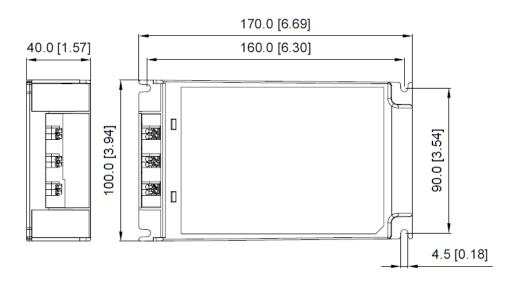
Unit: mm [inch]

EUCI-130105GBA



Unit: mm [inch]

EUCI-170105GBA



Unit: mm [inch]

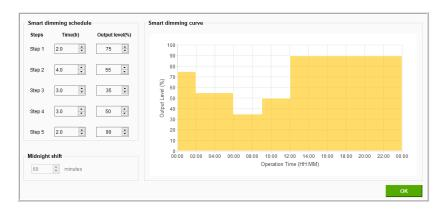


EUCI BASIC Series

Smart Timer Dim Functions

Fixed Timer

It is a memoryless-based dimming mode that tracks the output level based on the programmed timing curve. The output level is organized by scheduled profile in five steps.



Midnight Centric Timer

This mode is a memory-based that automatically measures over the past two days the power-on time of the lighting installation at which is the naturally corresponded to night time. The Midnight Centric Timer software calculates the length of power on time and centralized from the given virtual midnight point and change the output level accordingly.



Ratio Rescale Timer

This mode is similar to Midnight Centric Timer that records the power-on time based on the local night time. The Ratio Rescale Timer software rescale programmed output power profile of each step by a calculated percentage of the recorded power-on time out of given 5 steps duration.





EUCI BASIC Series

Start-up Time

The time required for the output voltage to reach 90% of its final steady state set value, after the input voltage is applied.

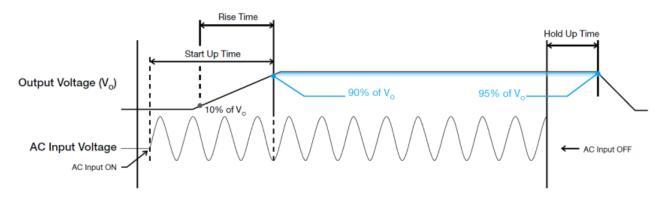
Rise Time

The time required for the output voltage to change from 10% to 90% of its final steady state set value.

Hold-up Time

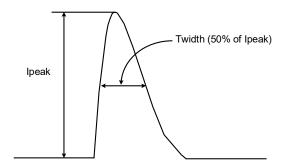
Time between the collapse of the AC input voltage, and the output falling to 95% of its steady state set value.

■ Graph illustrating the Start-up Time, Rise Time, and Hold-up Time

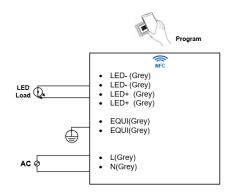


Inrush Current

Inrush current is the peak, instantaneous, input current measured and, occurs when the input voltage is first applied. For AC input voltages, the maximum peak value of inrush current will occur during the first half cycle of the applied AC voltage. This peak value decreases exponentially during subsequent cycles of AC voltage.



Wired Connection and NFC Program





EUCI BASIC Series

Others and Protection

Delta RoHS Compliant



Restriction of the usage of hazardous substances

The European directive 2011/65/EU limits the maximum impurity level of homogeneous materials such as lead, mercury, cadmium, chrome, polybrominated flame retardants PBB and PBDE for the use in electrical and electronic equipment. RoHS is the abbreviation for "Restriction of the use of certain hazardous substances in electrical and electronic equipment".

This product conforms to this standard.

PFC - Norm EN 61000-3-2

Line Current Harmonic content



Typically, the input current waveform is not sinusoidal due to the periodical peak charging of the input capacitor. In industrial environment, complying with EN 61000-3-2 is only necessary under special conditions. Complying with this standard can have some technical drawbacks, such as lower efficiency as well as some commercial aspects such as higher purchasing costs. Frequently, the user does not profit from fulfilling this standard, therefore, it is important to know whether it is mandatory to meet this standard for a specific application.

Over Voltage Protections (Auto-Recovery)

The LED driver's Overvoltage Protections (OVP) will be activated when output voltage is achieved trigger point defined at OVP range. Upon such an occurrence, the I_O (output current) will start to droop.

Short Circuit Protection (Auto-Recovery)

The LED driver's output OLP function also provides protection against short circuits. When a short circuit is applied, the LED driver will operate in "hiccup mode". It will return to normal operation after the short circuit is removed.

Overload & Overcurrent Protection (Auto-Recovery)

The LED driver's Overload (OLP) and Overcurrent (OCP) Protections will be activated when output is between 95% and 108% of Io (max load). Upon such an occurrence, the Vo (output voltage) will start to droop. Once the LED driver has reached its maximum power limit, the protection will be activated; and, the LED driver will operate in "CC mode". The LED driver will recover once the fault condition once the cause of OLP or OCP is removed, and Io is back within the specified range.

Over Temperature Protection (Auto-Recovery)

As mentioned above, the LED driver also has Over Temperature Protection (OTP). In the event of a higher operating temperature at 100% load, the LED driver will run into OTP when the operating temperature is beyond what is recommended in the de-rating graph. When activated, the output voltage will go into bouncing mode until the temperature drops to its normal operating temperature as recommended in the de-rating graph.

Safety Instructions

- ALWAYS switch mains of input power OFF before connecting and disconnecting the input voltage to the device. If mains is not turned OFF, there is risk of explosion / severe damage.
- To guarantee sufficient convection cooling, keep a distance of 50mm above and lateral distance to other units.
- DO NOT insert any objects into the device.
- When the PE terminal is not connected, the device must be installed on a metal plate with PE connection.
- The current rating for the output cable must be rated higher than or equal to the output current of the power supply. Please refer to the product specifications.
- For device with dimming function, always ensure the dimming control is working properly. "Dimming 0-10V" shall be insulated from AC mains by reinforced insulation.



EUCI BASIC Series

Others

Warranty Policy

Please reach out our Warranty Policy should you require any further clarification.

Attention

Delta provides all information in the datasheets on an "AS IS" basis and does not offer any kind of warranty through the information for using the product. In the event of any discrepancy between the information in the catalog and datasheets, the datasheets shall prevail (please refer to **www.DeltaPSU.com** for the latest datasheets information). Delta shall have no liability of indemnification for any claim or action arising from any error for the provided information in the datasheets. Customer shall take its responsibility for evaluation of using the product before placing an order with Delta.

Delta reserves the right to make changes to the information described in the datasheets without notice.

